Mind Matter and Machines Tools for Anomalies Research

PEAR Laboratory, Princeton University

Invited Presentation for the Internationaal Jubileumcongres
75 Jaar Wetenschappelijke Parapsychologie, Utrecht, 3 mei 2003



Roger Nelson rdnelson@princeton.edu

Designing a flawless experiment is extremely difficult, and carrying one out is probably impossible.

- - Jessica Utts, Seeing Through Statistics

The beginning of a viable Experiment is good design And careful implementation

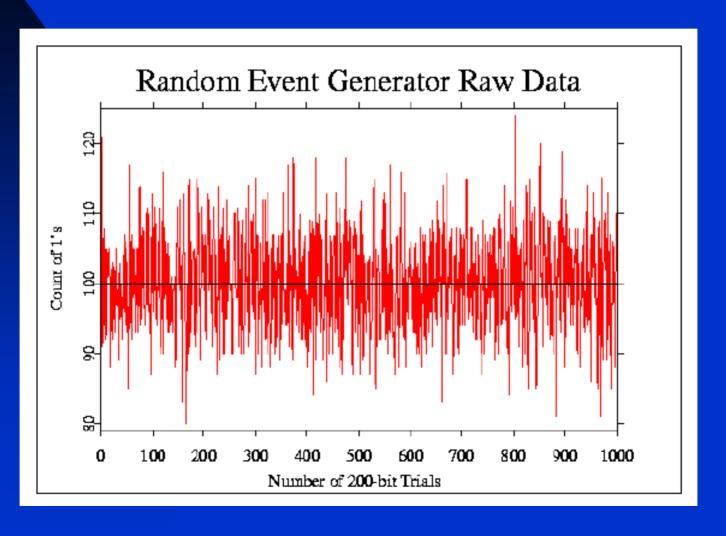
This is the beautiful and robust wiring inside the Benchmark REG used for the First decade of PEAR Mind/Machine Interaction experiments



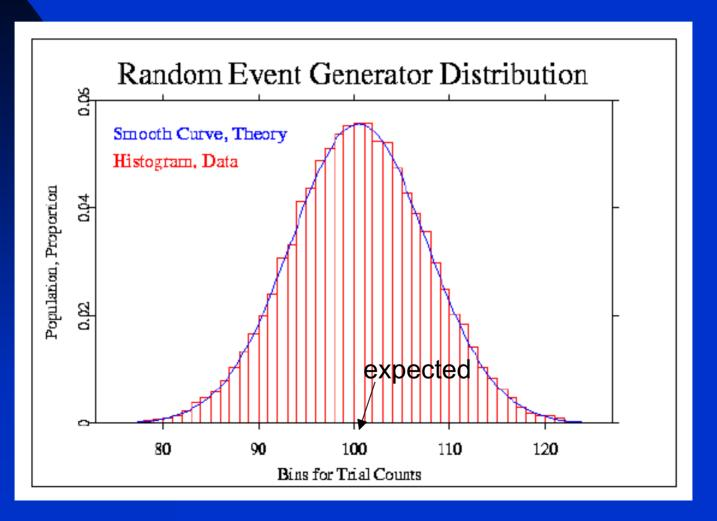
The technology has been developing Over the last four decades

Reliable, calibrated REG/RNG devices
Increasing sophistication of design
Computer recording and analysis
Controlled explorations
Theoretical questions
Robust analyses

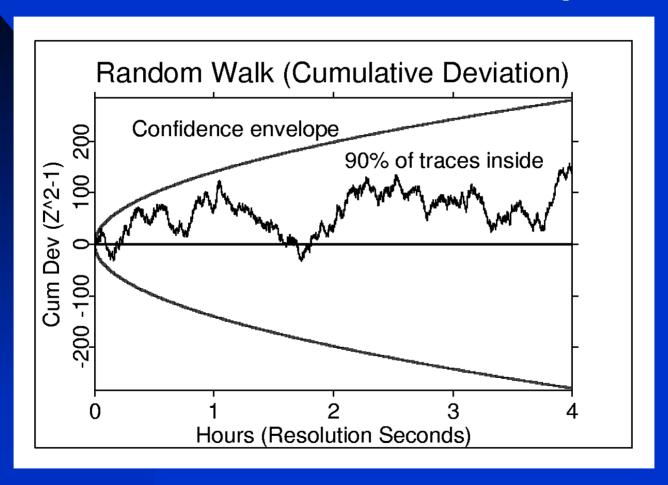
How it works: Here's 1000 Trials from A physical random source Each trial is the sum of 200 bits



The binomial distribution of 1000 200-bit trials, compared with Theoretical normal distribution




What happens to the data over time? Plot cumulative deviation from expectation



Should be a Random Walk (a "Drunkard's Walk")

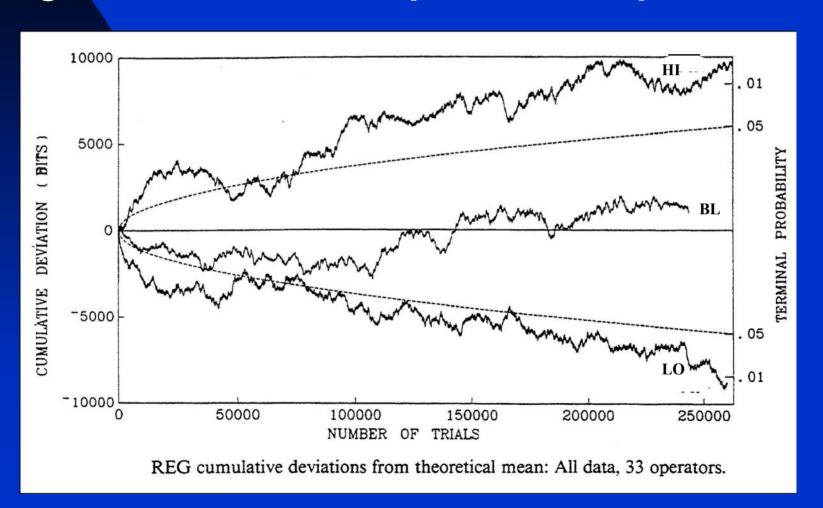
The REG technology is basic Experimental questions can vary Feedback and perspective change outcome



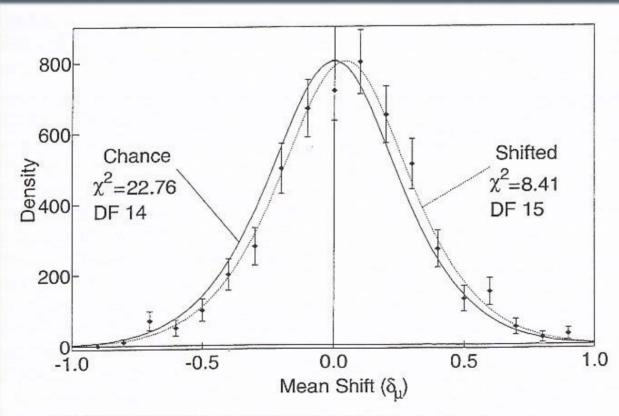
Feedback mode can be simple numbers, a racetrack, or plots of cumulative deviations Is one of these better?



PEAR's Long-Running REG Experiment: Intention to change the REG behavior High and Low both depart from expectation



12 Years, 522 REG Experiments: The Difference Between High and Low Intention is Small, but is a Significant Shift



Density plot of 522 series HI-LO mean shifts achieved on benchmark experiments, superimposed on theoretical distributions centered on the chance and empirical mean-shift values (constructed as in Fig. 5).

Other Experiments with Random Physical Systems

Fabry-Perot Interferometer

Crookes Tube

Dual Thermistor

Degraded Shift Register (Chip)


Random Mechanical Cascade


Linear Pendulum

Linear to Turbulent Flow (Fountain)

. . .

We have used many machines All based on Random Sources







An Onboard REG controls the path of a Robot (with a Frog passenger) Poisson distributed rotation and distance




Random Mechanical Cascade (RMC)

The Pinball Machine

"Murphy"


10' high 6' wide 9000 ³/₄ inch balls 330 ³/₄ inch pins 19 collecting bins



A Linear Pendulum Swinging in Air

Increase or Decrease Damping

Knife edge breaks
An LED beam
Timing by a 50
Nanosecond clock



A Constant Pressure Fountain

Attempt to make it more Chaotic or more Linear

Photomultipliers detect changes in frequencies




New generations of Random Sources PEAR B-Box: Thermal Johnson Noise Mindsong: Field Effect Transistor



Palmtop Portability

Replications and Extensions

An REG randomizes the beats of a drum We have primitive motivations To create rhythmic patterns Does the REG output change?



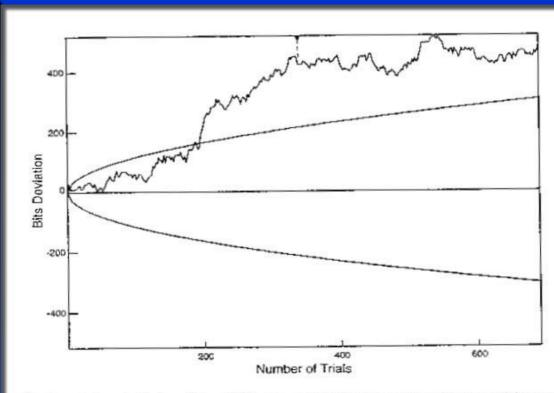
ArtREG: Two pictures each get half the Pixels, then an REG outcome shifts some. Try to get one picture to take all the pixels.



PEAR 200: Two "cars" on a racetrack. REG outcomes determine the speed. A PK experiment with competition.



Broader Applications: A continuous running REG in the lab, with software to mark events. In November, 1995, Rabin was Assassinated



Cumulative deviation of ContREG data recorded in Princeton at the time of the assassination of Prime Minister Rabin. The graph shows a ten-minute period of time exactly centered on the time of the shooting. The horizontal line shows the expectation, and the parabolic envelope shows the locus of the 0.05 probability for so large a deviation as the database increases.

Micro Random Event Generators (REG or RNG)

Mindsong REG





Orion RNG

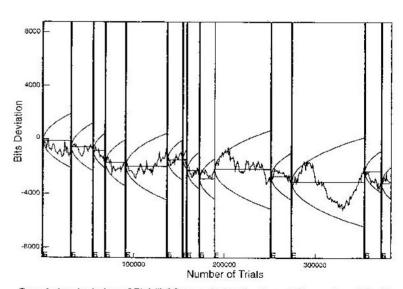
Field REG Experiments: Take portable REG With Palmtop Computer into the Field Resonant vs Mundane Situations

A Shaman in a Healing Ceremony

800 - August of Trials

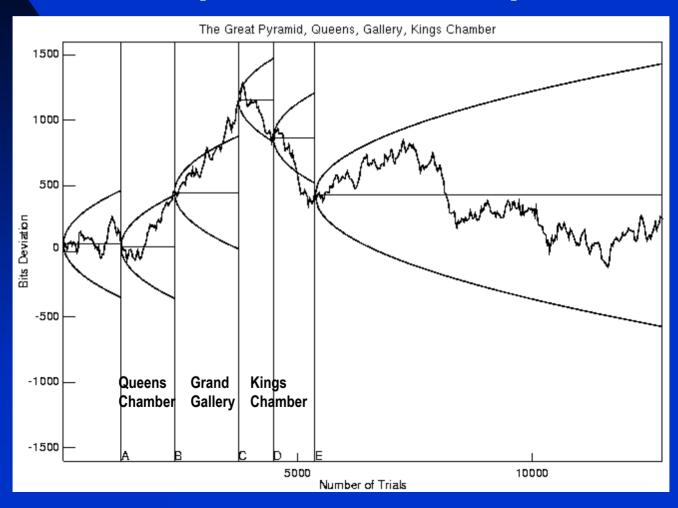
Cumulative deviation of FieldREG trace during a 20-minute healing ceremony performed by a Shoshone shaman at Devils Tower. The horizontal line shows the expectation for the tandom walk described by the accumulating deviations, and the parabolic envelope shows the locus of the 0.05 probability for so large a deviation as the database increases.

Scientific talks at a Conference

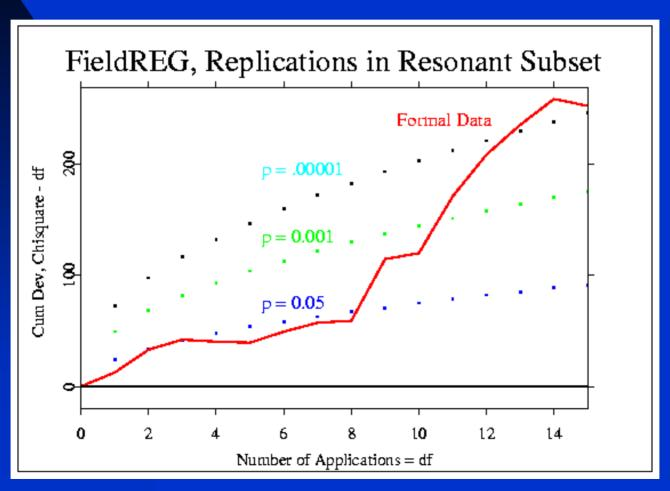


Cumulative deviation of FieldREG trace during the Annual Convention of the Parapsychological Association, 1995. Vertical lines indicate the beginnings and ends of sessions, each of which contained several presentations of 15 minutes duration or more. The horizontal lines in each segment show the expectation, and the parabolic envelopes show the locus of the 0.05 probability for so large a deviation as the database increases within that segment.

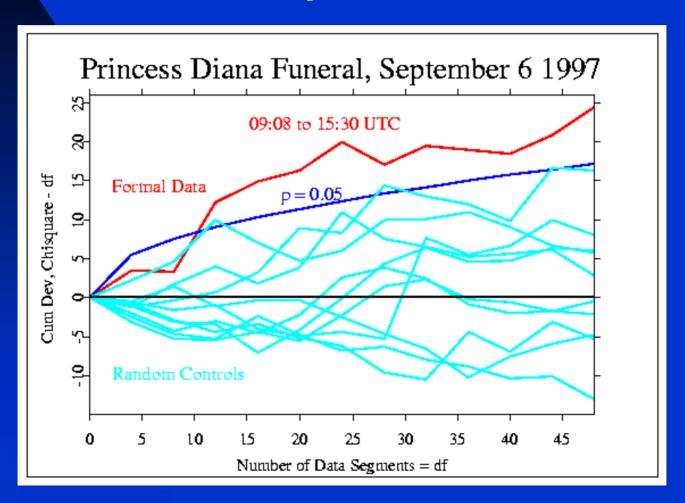
In FieldREG there are no assigned Intentions We simply collect data in the situation We find departures from expectation



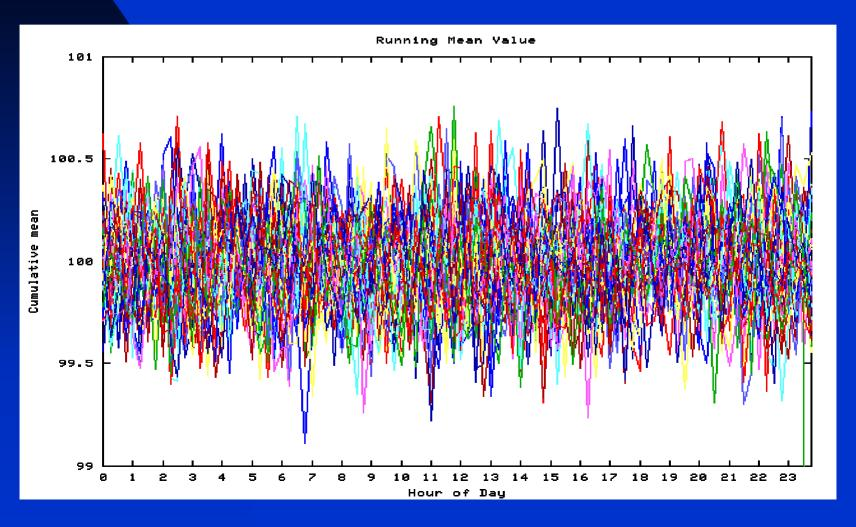
Departures from expectation correlate with Coherent or Resonant group consciousness Deeply engaging ideas and emotions



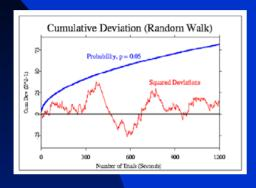
Going Global: A prototype collaboration Colleagues in Europe and the US Collected 12 independent data streams

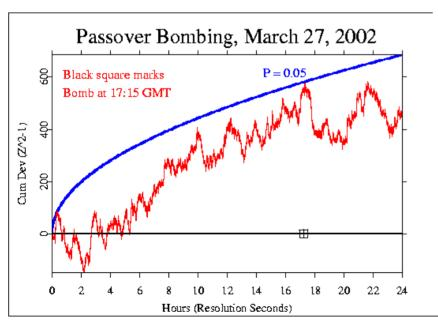


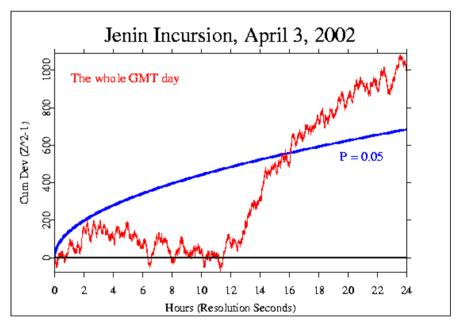
Global Consciousness Project: Raw data for a whole day, from 48 eggs. We look at means during special periods



If Trends of the Mean are Correlated with Major Events in the World, it Suggests that The Deviation is Meaningful





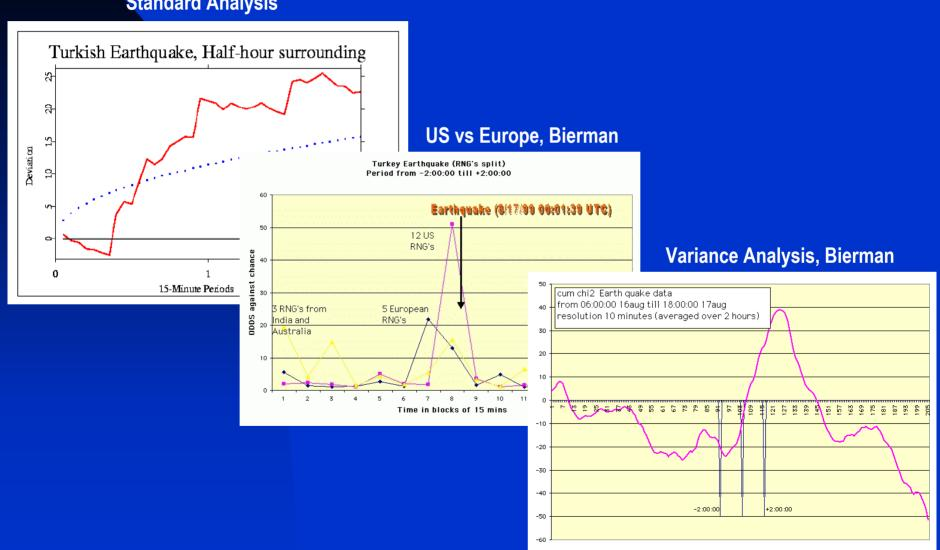


Examples of the Range of Potential Global Events:

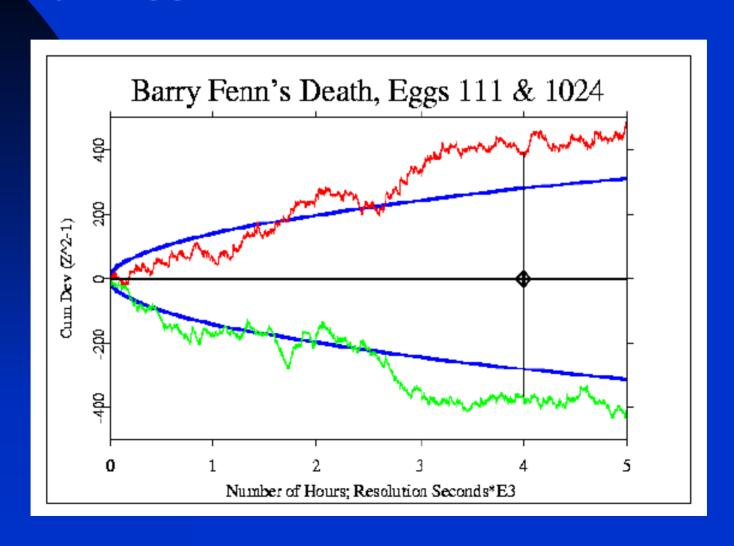
Natural disasters Terrible accidents The beginning of war The Pope's pilgrimage **Grand celebrations** Political excitement **Astrological hot spots World-wide meditations**

The Great Earthquake in Turkey August 17 1999

Standard Analysis



Symmetry in the data, maybe even meaning: Barry's egg and that of his friend, Sze Tan



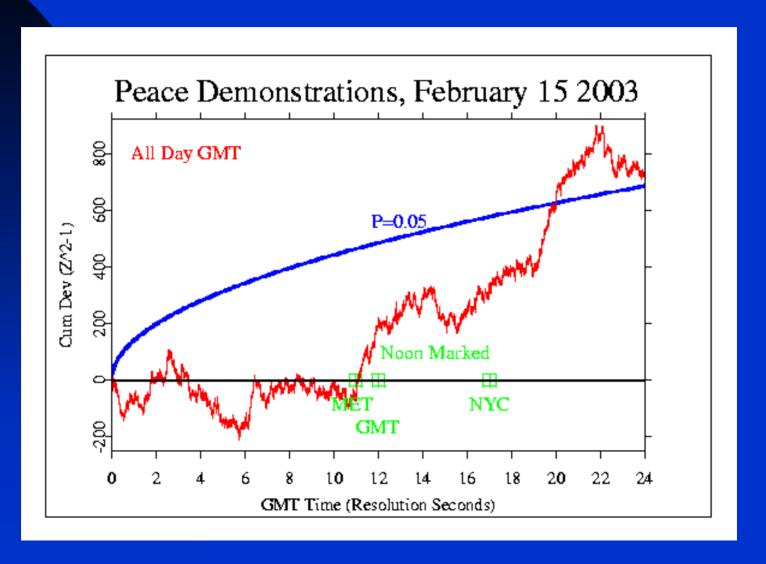
A total solar eclipse was of Special interest to people in the path



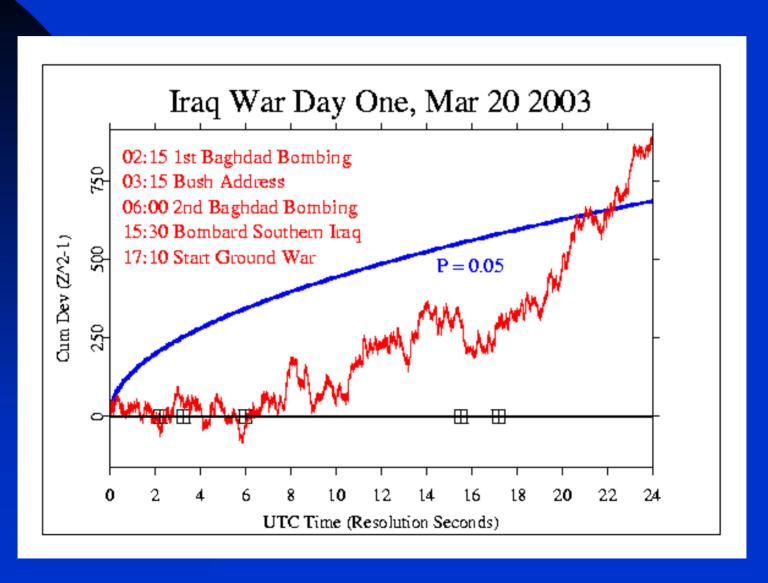
Analysis: George deBeaumont

			peak			period		
id	location		df	chi-sqr	Р	df	chi-sqr	Р
101	Edinburgh, Scotland	data	5042	5231.3	0.0308	9481	9687.3	0.0678
		control	5042	5023.5	0.5706	9481	9494.7	0.4585
1000	Amsterdam, Netherlands	data	4712	4812.2	0.1511	9421	9549.6	0.1743
		control	4712	4755.0	0.3269	9421	9372.6	0.6362
37	Neuchatel, Switzerland	data	4982	4930.0	0.6970	9961	9957.4	0.5083
		control	4982	4936.6	0.6735	9961	9960.2	0.5004
112	Neuchatel, Switzerland	data	4982	5082.8	0.1563	9961	10041.0	0.2843
		control	4982	4905.6	0.7772	9961	9898.0	0.6710
1022	Braunschweig, Germany	data	4742	4912.2	0.0415	9481	9588.8	0.2163
		control	4742	4529.2	0.9865	9481	9437.3	0.6229
102	Wien, Austria	data	4952	5170.1	0.0151	9901	10136.0	0.0483
		control	4952	5048.2	0.1667	9901	9987.2	0.2691
114	Madras, India	data	2372	2521.1	0.0166	4741	4843.5	0.1464
		control	2372	2379.9	0.4506	4741	4849.3	0.1334
		data	31784	32659.7	0.0003	62947	63803.6	0.0081
		control	31784	31578.0	0.7928	62947	62999.3	0.4407

Voices For Peace -- World-Wide Conscience -- Global Consciousness



And Yet -- A Preemptive Attack The March to War is No Random Walk




Global Emotion: Transfixed by Tragedy

On September 11 2001, early in the morning, a network of physical random event generators (called "eggs") took on a striking trend. By 8:45 the non-random behavior was unmistakable. It peaked at about 10:30 with odds against chance of a thousand to one. See the red trace below.

Other measures also deviated from expectation on that day, creating an unmistakable pattern where there should be none. The eggs became linked across distance and time in some subtle way that we do not yet know how to explain.

This is not a physical or electromagnetic effect. It's not due to extraordinary mobile phone use, or saturation TV. It appears to be related to our profound engagement.

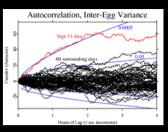




On 9/11 the data contained unique sequential structure



On 9/11 the data showed extraordinary moments



On 9/11 deviations began that persisted for 2 days



The jagged red line shows three days of a measure (squared cumulative deviation of variance) that represents the composite randomness of 37 eggs.

On September 11, the data show clear structure where there should be none.

where there should be none.

10:30 am

8:45

5:00

Normal range of variation

A MALA

9/10

9/11

9/12

Global Attention: Sharing New Year's Eve

All over the world, people celebrate the change to a New Year. Since 1998, we have recorded data from a network of physical random event generators (called "eggs"). Here we look at what happens at midnight around the world.

The scientific prediction is that there will be a pattern of increased correlation among the eggs. We test for trends away from the expected "random walk". We have learned to expect reductions in the variation across the eggs.

The figures on this page almost speak for themselves. They are pictures of our engagement with each other.

In the first year, 1998-1999, we looked for a change in the average deviation, and compared Maxi- and

Mini-celebration time zones.

New Year's "Evoked Response"

ve predices as same pattern for the following year.

New Years, 2001-2002, Variance Decrease

37 Epochs
Midright, H-5 Minutes
4-Min Smoothing Window

29

30 -24 -18 -12 -6 0 6 12 18 24 30

Minutes from Midright (Res Secs)

And again for last year. The pattern

is replicated for the third time.

Then, for the infamous Y2K transition, we looked at a measure of the variability among the eggs and predicted it would decrease as we all focused on midnight.

Variance Drop, Midnight, 2000-2001

Running Mean, 4-Min Window
37 Epochs, Midnight, +/ 30 Minutes
Non-Synchronized Eggs Excluded

-30 -24 -18 -12 -6 0 6 12 18 24 30

1800+Minutes from Midnight *EI

24 30

More at

0.789 0.785 0.785 0.783 0.781 0.779 0.777 -30 -25 -20 -15 -10 -5 0 5 10 15 20 minutes before/after midnight

and the same of th

0.795

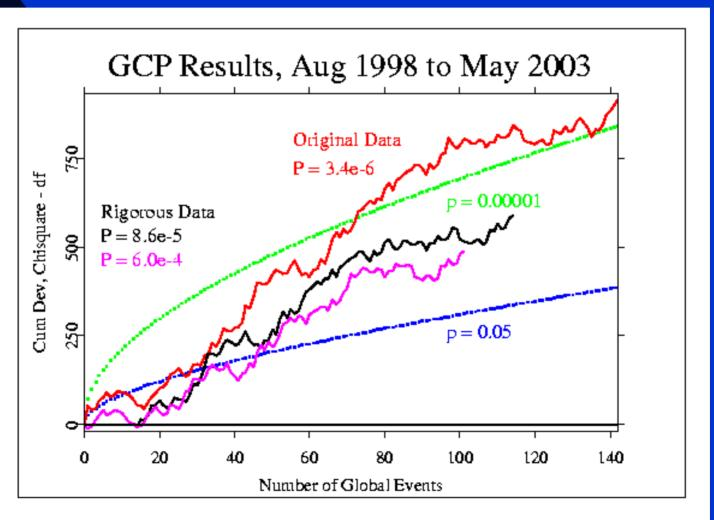
0.793 0.791

100 200 300

将秦福福

More at http://noosphere.princeton.edu

The Bottom Line: 142 global events over 4.5 years Odds: About 100,000 to 1



Questions we may be Able to address

Geographic nonlocality
Psychological distance
Temporal nonlocality
Experimenter effects
Observer models
Field models

What Can We Learn From Mind/Machine Interaction Studies Global Consciousness Experiments?

More generous view of Consciousness
Insights about creative mind
Evidence that we are not isolated
Applications to cultural issues
A psi switch?

But we have work to do
Sharpen and focus our questions
Aim for theoretical understanding

